

Suitable for a wide range of applications and processes, the **Sidetrack 100** complements our extensive range of **Sidetrack** conveyors.

Features

Designed for medium/heavy duty applications providing a carrying capacity of up to 75kg per pendant with a 3mm twin 'top hat' track section for span loading.

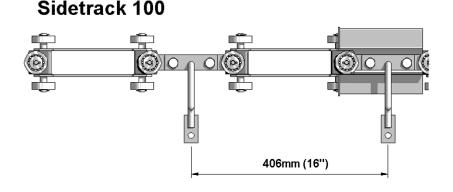
Side slot and enclosed track base ensures a virtual elimination of product contamination from the conveying elements,

Modular construction utilising many common components within the **Sidetrack** range enabling easy installation and future alterations and extensions.

Suitable for operation through areas up to 250 deg. C makes it an ideal choice for all uses including transportation, process and paint finishing applications.

Compatible with a wide range of bearing types to suit applications.

As with the full **Sidetrack** range, the modules are designed for easy installation at high level ensuring optimum free floor space for other operations.



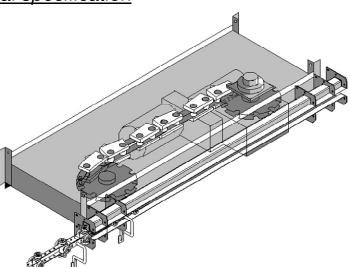


ST100 002



Drive

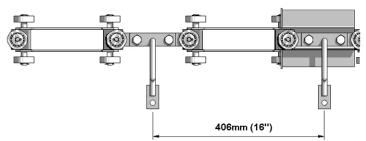
Comprising a caterpillar type drive renowned for smooth surge free power transmission. The unit would be driven by a helical worm drive geared motor unit incorporating a torque limiter shear unit for protection of the chain components.



Chain

Incorporating medium/heavy duty pendants at 406mm pitch, the sturdy fully bi-planer

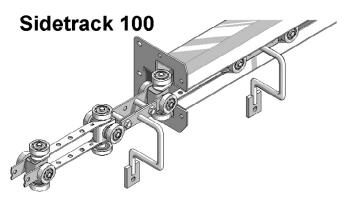
Sidetrack 100



chain includes articulating joints with tensile steel side plates. Double 48mm diameter wheels are incorporated vertically and horizontally and are fitted with twin steel cage ball bearings for optimum efficiency and trackability.

Track Section

Rolled from high quality steel to form a twin 'top hat' section with 3mm wall thickness with a 50mm slot in the vertical plane. The flange plates are nominally fitted at 600mm pitch and facilitates easy installation.





ST100 003

Sidetrack 100 - technical specification cont.

Bend Sections

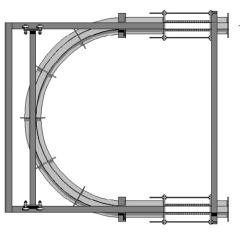
Bends have a standard radius of 762mm (horizontal) and 1118mm (vertical) – although other radii can be manufactured on request. Bends are available in 15, 30, 45, 60 and 90 degree segments.

Inspection Section

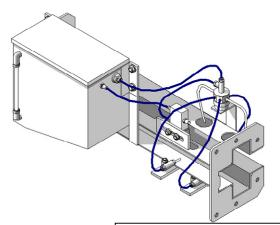
This would be incorporated in a readily accessible position within the system for easy inspection and carrying out preventative maintenance.

Tension Unit

All chain circuits require the means to set and maintain the correct working tension. To facilitate this, the tension unit comprises a 180 degree bend available with differing track centres to suit the system mounted below a frame with twin springs and lock-off facilities. It is recommended that the unit is incorporated following the drive unit. For extra wide applications linear tension units are utilised.



Lubricator



For long chain life, particularly when operating in high temperatures, lubrication is essential. The lubricator is a pneumatically powered unit which allows pulses of lubricant onto essential components. The unit includes a separate solenoid valve with silencer and regulator. Essential unit piping and connections would be preassembled and tested in our works.

Lubricator details

Requires compressed filtered air at 4-5 Bar. Size of actuating valve inlet is 1/8" BSP/8mm dia tube. Reservoir capacity -3.5 litres.



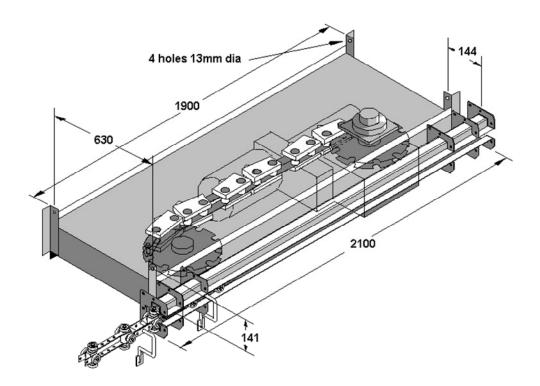
Sidetrack 100 Technical Data

Chainpull. Maximum allowable through the drive is 455kg.

Support data

Support	Load per metre based upon uniform	Max. point load central
Pitch	weight distribution	to support span (hung
		on 1 or 2 pendants)
3500mm	138.5 kg / mtr	200.00 kg
3250mm	169.0 kg / mtr	200.00 kg
3000mm	210.0 kg / mtr	200.00 kg
2750mm	267.5 kg / mtr	200.00 kg
2500mm	N/A	N/A
* The above information is calculated from BS 5950: Part 1 : 1990 Section Two for horizontal deflection, based upon the Span / 500.		

Module data

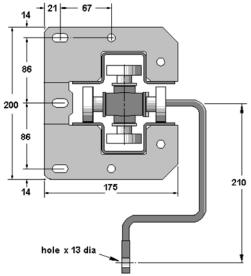


Drive Unit

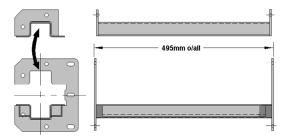


ST100 005

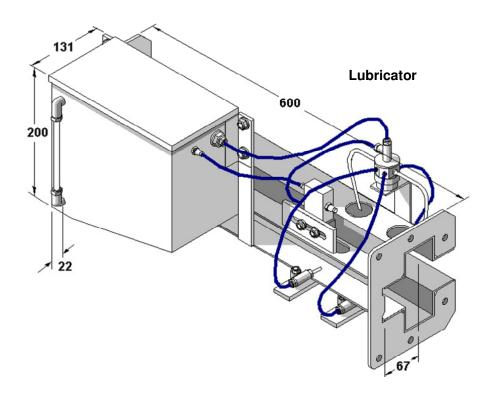




Inspection section



Track connection





ST100 006

Sidetrack 100 Technical Data

